

Disclaimer



- This presentation and/or other documents have been written and presented by Chinasoft International Limited ("Chinasoft International" or "the Company").
- The information presented or contained in these materials is subject to change without notice and its accuracy is not guaranteed.
- Neither the presentation nor any of the information contained therein constitutes an offer to sell or issue or the solicitation of an offer to buy or acquire or invitation to purchases or subscribe for any securities of the Company in any jurisdiction or an inducement to enter into investment activity, nor may it or any part of it form the basis of or be relied upon in connection with any contract, commitment or investment decision whatsoever.



About Chinasoft International



• **Chinasoft International** is a global IT services, business solutions and cloud services provider partnering with the world's leading clients in their transformational journeys.





Ranked **Top 100 in Global** ITS market share by Gartner (1 of 4 Chinese companies)









Ra	nks		Revenue (M	(Iillion USD	Mark	cet Share	Growth %	Ranking Among
2017	2018	ITS Vendors	2017	2018	2017	2018	2017–2018	Chinese Peers (2018)
1	1	IBM	46,129	47,048	5.0%	4.7%	2.0%	-
2	2	Accenture	36,834	40,718	4.0%	4.1%	10.5%	-
52	46	China Telecom	3,522	4,205	0.4%	0.4%	19.4%	1
65	65	Huawei	2,435	2,517	0.3%	0.3%	3.4%	2
108	67	Alibaba	1,298	2,499	0.1%	0.3%	92.6%	3
92	95	Mitsubishi Electric Information	1,510	1,567	0.2%	0.2%	3.8%	-
107	96	Chinasoft International	1,304	1,564	0.1%	0.2%	19.9%	4
95	97	TTEC	1,477	1,509	0.2%	0.2%	2.2%	-
99	98	Fiducia & GAD IT	1,377	1,485	0.1%	0.1%	7.8%	-

Sources: Gartner, < Market Share: IT Services, 2018>

Broad Blue-Chip Customer Base





Rich Industry Solution Capabilities



■ Food and Medicine management Audit management Online Audit Application Government Social insurance and Benefits ■ Public Portal Administrative Management State-owned Asset Mgmt Policy Planning System ■ Cloud Migration & Integration ■ ERP Safety Production Management Product Code tracking Manufacture MES WMS **\$Logistics** LES EAI Solutions Supply Chain Leverage Payment System Credit Card System Risk Management System ■ Digital Insurance System ■ Receivable System **Finance** Insurance Dev. Support Credit System Digital Marketing ■ Reimbursement System Bank Card System Supply Chain Leverage **Industrial Public** One Card Access ACC Airport Operating System AFC Smart Transportation **Services** ■ Mobile Payment Corporate blog ■ Embedded Browser Telecom ■ Mobile Instant Communication ■ Mobile Application Store ■ Mobile Advertisement Platform ■ Mobile Community One-Click Dial Product development Hi-tech ■ Consulting & solution implementation Mobile terminal development Software & hardware testing E-commerce solutions UI design **Embedded software development** Internet ■ Web development solution Offshore delivery center

General Solutions

■ OA

CRM

- BI
- Portal Group
- RFID
- GIS
- Electronic TicketingSystem

Core Products

Middleware Platform ResourceOne is Based on SOA and Cloud

- Popular in Government and Manufacturing Verticals trusted cloud
- Named the Best Government Platform by CCID 5 Years In a Row

TopLink/TSA+Platform

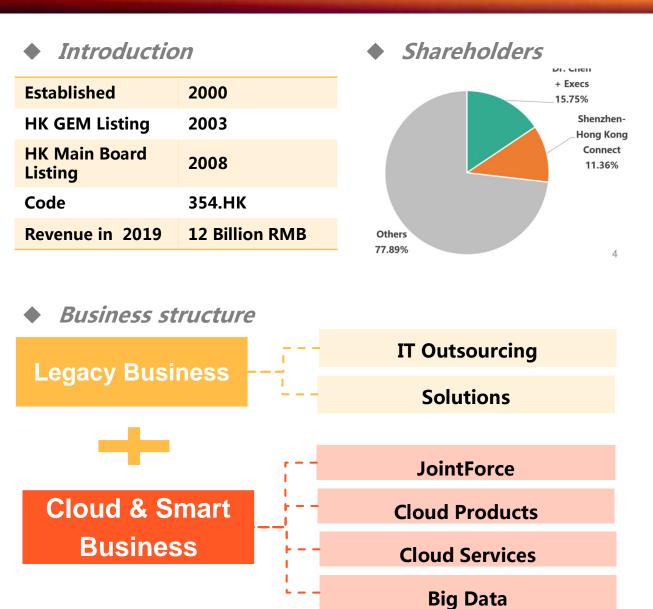
- Used in Union Pay, Government, and Provinces Centers
- Support Cross Regional Bank Card Online Transaction

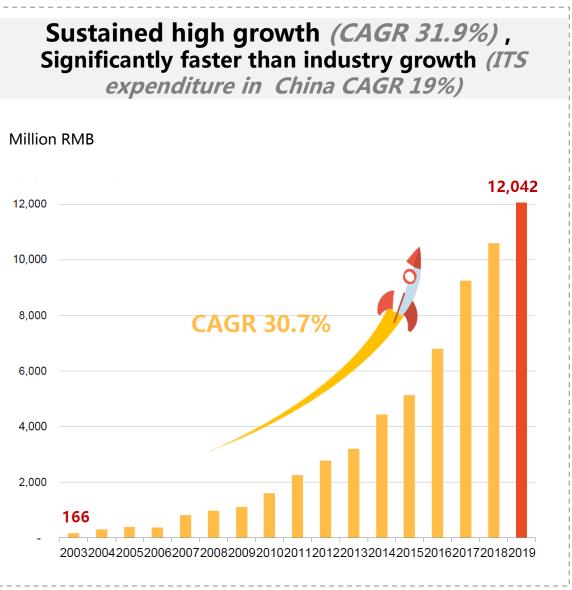
Ark Middleware

One-stop big data dev. platform

Company Overview









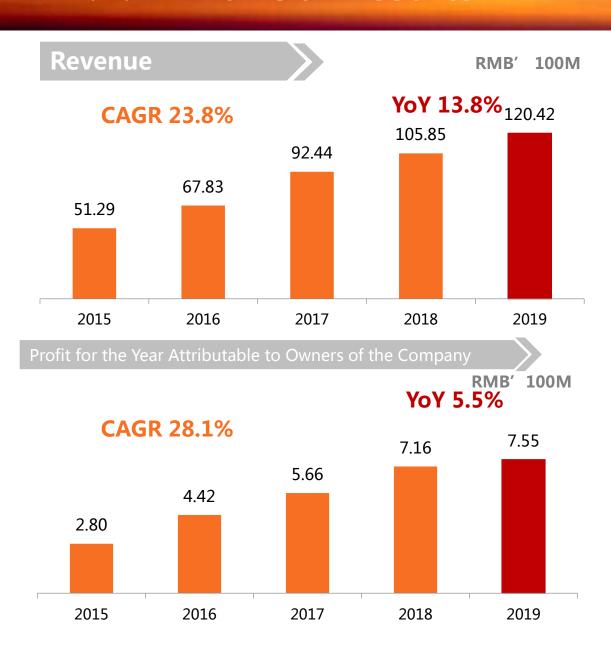
2.1.1 Financial Results



RMB'K	2019	2018	Growth
Revenue	12,041,895	10,585,013	13.8%
Service revenue	11,636,730	10,339,012	12.6%
Gross profit	3,583,093	3,244,657	10.4%
Profit for the Year	756,686	716,171	5.7%
Profit for the Year Attributable to Owners of the Company	754,888	715,803	5.5%
Basic EPS (RMB cents)	30.71	29.54	4.0%

2.1.2 Financial Results







2.2 Financial Analysis



Rmb′ 000¥	2019	Of Revenue%	Of Service Revenue%	2018 0	f Revenue%	Of Service Revenue%	Growth%
Revenue	12,041,895	N/A	N/A	10,585,013	N/A	N/A	13.8%
Service revenue	11,636,730	N/A	N/A	10,339,012	N/A	N/A	12.6%
Cost of sales	(8,569,550)	(71.2%)	(73.6%)	(7,340,356)	(69.3%)	(71.0%)	16.7%
	, , ,			, , , ,	(2222)	(, , , , , , , , , , , , , , , , , , ,	
Gross profit	3,472,345	28.8%	29.8%	3,244,657	30.7%	31.4%	7.0%
Other income	177,811	1.5%	1.5%	64,078	0.6%	0.6%	177.5%
Loss from decognition of financial assets measured at amortised cost	(4,544)	(0.0%)	(0.0%)	(7,139)	(0.1%)	(0.1%)	(36.3%)
Impairment losses, net of reversal	(76,986)	(0.6%)	(0.7%)	(35,200)	(0.3%)	(0.3%)	118.7%
Other gains or losses	(35,373)	(0.3%)	(0.3%)	(5,669)	(0.1%)	(0.1%)	524.0%
Selling and distribution costs	(617,554)	(5.1%)	(5.3%)	(495,524)	(4.7%)	(4.8%)	24.6%
Administrative expenses	(1,085,127)	(9.0%)	(9.3%)	(1,091,148)	(10.3%)	(10.6%)	(0.6%)
Research and development costs	(808,949)	(6.7%)	(7.0%)	(739,434)	(7.0%)	(7.2%)	9.4%
Other expenses	(58,929)	(0.5%)	(0.5%)	(68,402)	(0.6%)	(0.7%)	(13.8%)
Finance costs	(166,045)	(1.4%)	(1.4%)	(117,987)	(1.1%)	(1.1%)	40.7%
Share of results of investments accounted for using the equity method	(328)	(0.0%)	(0.0%)	12,222	0.1%	0.1%	(102.7%)
Profit before taxation	796,321	6.6%	6.8%	760,454	7.2%	7.4%	4.7%
Income tax expense Profit for the year	(41,810) 754,511	(0.3%) 6.3%	(0.4%) 6.5%	(44,283) 716,171	(0.4%) 6.8%	(0.4%) 6.9%	(5.6%) 5.4%

2.3 Balance Sheet



RMB′ 000	2019	2018
Current assets		
Inventories	54,421	63,698
Trade and other receivables	3,295,664	2,585,247
Bills receivable	4,443	22,212
Contract assets	2,227,434	2,819,117
Prepaid lease payments	-	860
Amounts due from related companies	75,126	67,765
Pledged deposits	12,861	19,426
Bank balances and cash	2,525,741	2,646,375
	8,195,690	8,224,700
Non-current assets		
Property, plant and equipment	802,423	837,634
Right-of-use assets	278,646	-
Intangible assets	127,382	148,172
Goodwill	973,856	1,006,337
Investments accounted for using the equity method	277,607	144,280
Equity instruments at fair value through other comprehensive income	62,901	51,508
Prepaid lease payments	-	37,003
Other receivable	66,180	29,935
Deferred tax assets	12,541	8,675
	2,551,536	2,263,544

RMB′ 000	2019	2018
Current liabilities		
Trade and other payables	1,240,856	1,497,011
Bills payable	22,051	45,280
Lease liabilities	125,668	-
Contract liabilities	138,815	166,078
Amounts due to related companies	3,101	18,185
Dividend payable	233	81
Taxation payable	83,808	125,174
Convertible loan notes	23,829	198,263
Borrowings	1,523,187	1,675,646
	3,161,548	3,725,718
Net current assets	5,034,142	4,498,982
Total assets less current liabilities	7,585,678	6,762,526
Non-current liabilities		
Deferred tax liabilities	14,291	11,062
Convertible loan notes	715,888	719,941
Lease liabilities	123,734	-
Borrowings	200,000	-
	1,053,913	731,003
	6,531,765	6,031,523
Capital and reserves		
Share capital	116,325	112,994
Share premium	3,145,241	2,982,319
Treasury share	(470,752)	(76,451)
Reserves	3,674,621	2,948,128
Equity attributable to owners of the Company	6,465,435	5,966,990
Non-controlling interests	66,330	64,533



Strategy Moving Forward: Old and New





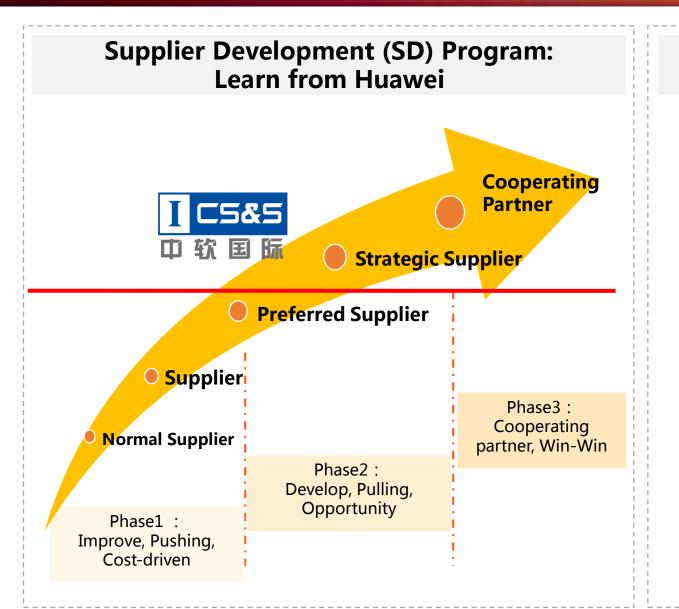
Cloud& Smart CAGR 60% (2019-2021)

- ✓ Jointforce Platform :
 - Plan Z: Expand the middle and long tail market
 - Cloud Integrative Market: Government IT procurement
- ✓ Full-stack cloud business : SaaS, SolaaS, DaaS, PaaS

- - PingAn, Tencent, Alibaba, Microsoft
 - AIA, Standard Chartered, GE

Improve Quality and Efficiency





5P model **Learn from Infosys** Product Practice People+Project

Cooperation with Huawei in R&D Outsourcing



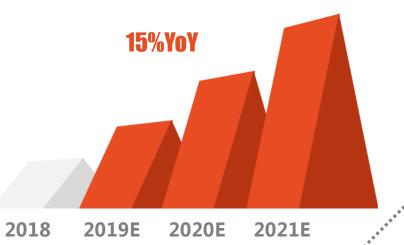
No.1 in market share

50-60% of Huawei's R&D outsourcing

1st place in supplier evaluation

for 5 consecutive years

Revenue forecast of Huawei



Sources: Huawei 2019 Core Supplier Conference

Covers all lines of business

HMS, Consumer BG, Telecom networks, IT, Smart

devices, Cloud services, Chip.....

The Closest partner

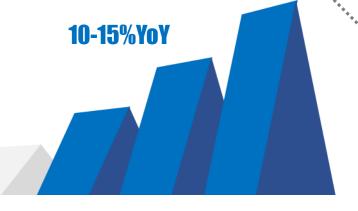
1st Mutual Cooperation Partner with Huawei cloud

1st batch of "Huawei Cloud Kunpeng Partner Program"

Revenue forecast of Huawei's business

∏ C5&5

HUAWEI



2018 2019 2020E 2021E

Ping An's Business Grew Rapidly





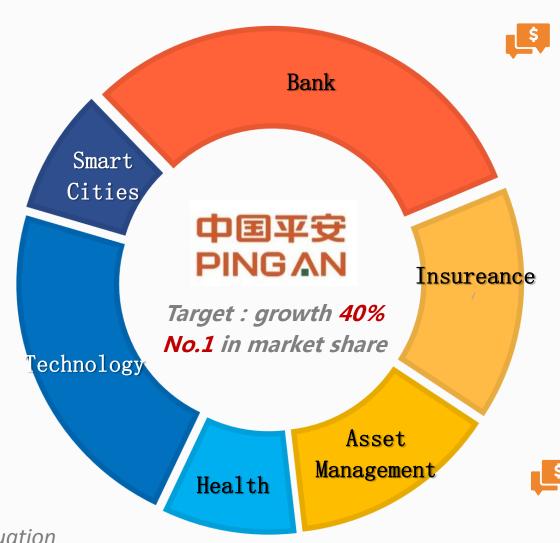
- Advancing its "finance + technology" strategy
- AI Bank, Open Bank, data platform business Project.....

New opportunities:

- AI, Smart cities,
- Ping An Smart Medical, smart hospital management system project.....

Excellent performance:

1st place in supplier evaluation



Trend of centralized supplier management:

• The market share of Head supplier is growing

Experiences from HSBC:

 competitive advantages in digital transformation business delivery capabilities

Advantages of JointForce:

National implementation capacity

BAT: Deepening Cooperation







Tencent腾讯

 Growth point: Gaming and WeChat Business Group; 需求 稳健增长; Tencent Cloud and PCG business, including Video, Sports, News, etc.

- market share rankings : No.2
- Extend the testing capabilities of the game business to the full service line.



YoY 42%



- **Growth point**: Ali Cloud, E-commerce, Post-Investment, Ant Financial Services, Rookie Logistics, AI, etc.
- market share rankings : No.3
- Increase recruitment management to ensure stable supply of personnel.



YoY 43%



- Growth point: Baidu Cloud, coconstruction of autonomous driving ecology, Finance, application of AI technology in core application scenarios.
- market share rankings : No.2
- Build deeper partnerships.
- Gain customer trust.



YoY 100%

MNC: Develop International Customers





Seed Customer

 3-5 years of growth period





Best practice

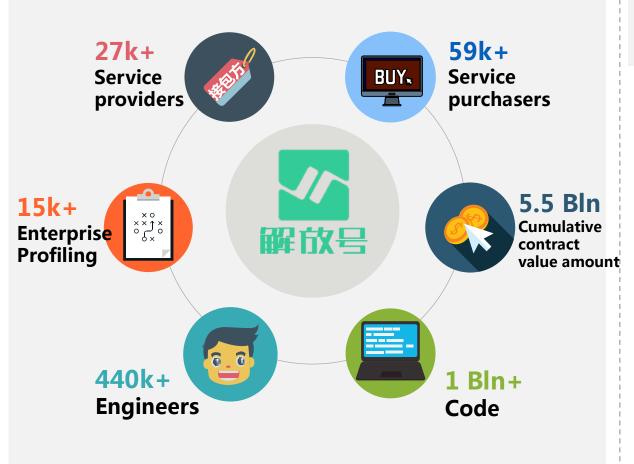
- Automation testing
- RPA
- Cloud
- AI

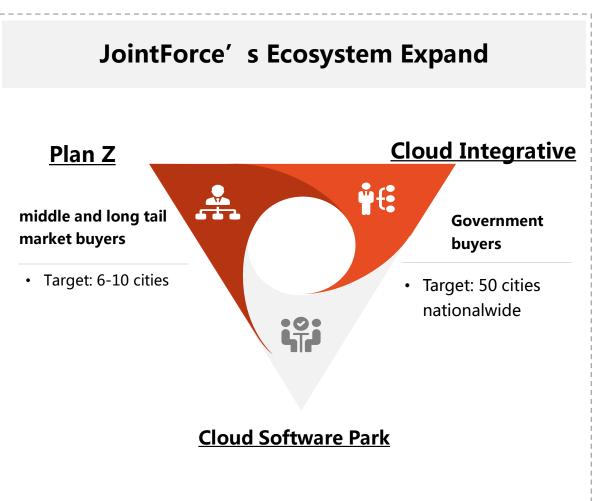
•••

JointForce's Ecosystem Expansion



• Jointforce is the leading platform focused on software customization. Through its professional online delivery mechanism and cloud software management platform, its vision is to become the accelerator for China's smart society.



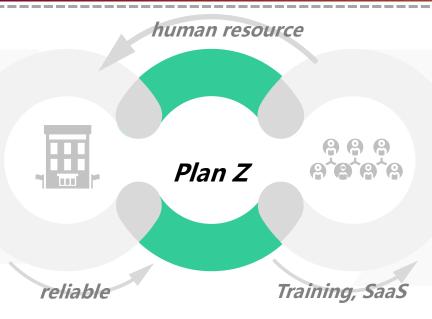


Jointforce: Plan Z



Middle and long tail market buyers

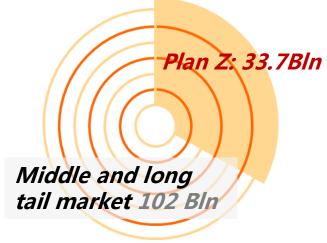
Pain points: Fragmented demands that traditional models cannot meet, such as demand with a gm of less than 30%, resident demand under one year, urgent demand within two weeks......



Suppliers

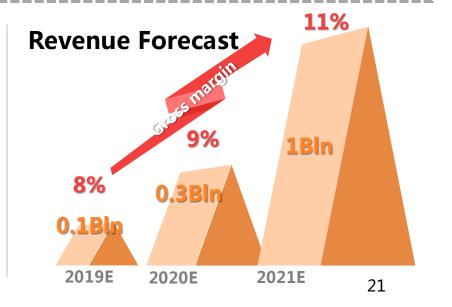
Pain points : flexible employment, credible demand, worry-free repayment

Market Size (RMB)



Operational effect

- Platform: launched the entire LTC visual management process from "business opportunity management" to "settlement management".
- **Suppliers**: over 600
- Buyers Satisfaction : over 70%

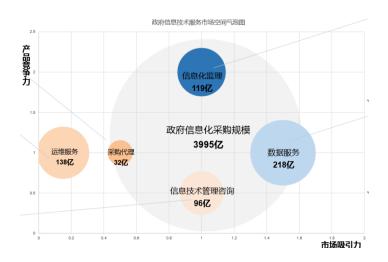


JointForce: Cloud Integrative Market

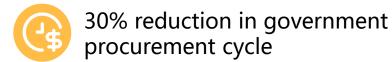




Market Size (RMB)



Operational effect



4% budget savings

Hi

High satisfaction score (4.67/5)



Full-Stack Cloud Business





Digital office SaaS

Vertical industry SolaaS

SaaS SolaaS

Multi-cloud management cloud monitoring, operation and other

Enterprise cloud disk serves global customers

Such as smart parks, smart retail, ticket cloud

functions

Cloud-Native Development

Cloud Maintenance

Cloud Migration

Cloud Consultin

CMSP

ADM Tools DevOps Tools Scenarized AI Model

APaaS

Azure PaaS

PaaS

Huawei Software Development Cloud

Model Arts

ROMA

Data Resource Service Data governance platform

Data exchange and sharing platform

DaaS

Gauss DB Fusion Storage 8.0

Huawei Cloud

SQL Server

Azure

IaaS

Cloud Services (CMSP)



Cloud consulting Cloud migration Application migration Application migration Data migration Database migration Database migration Cloud application Cloud solutions Cloud solutions Cloud solutions Cloud solutions Cloud solutions

integration

DevOps

Cloud integration

Micro services

- Chinasoft International enterprise cloud drive (JFun Box)
- Cloud management platform (private cloud CMP)
- Cloud security management platform (3rd party)

Cloud managed services

- Monitoring
- Security operation
- Expert service,
- Application customization

Catapult Cloud COE

Digital workforce

as a service (SaaS)

Fuse Launch Spyglass Hawk Blitz

Application migration APP (OnRamp)

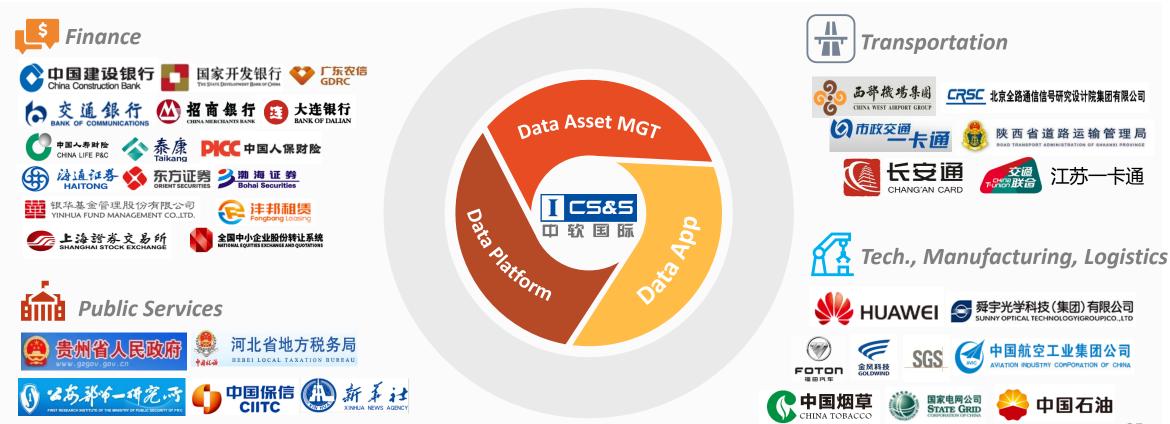
Through out cloud is a journey, there are continuous practice and analysis enhancement in cloud life cycle stages.



DaaS: Big Data



CSI's big data business provides end-to-end data engineering services and products from consulting and evaluation, implementation and development to data asset management and value management to large and medium-sized enterprises and public institutions at home and abroad. In 2018, the Group won landmark projects in industries such as finance, transportation, manufacturing and circulation, government affairs, and real estate. The company's capabilities in platform construction, data management, and data application are particularly prominent, and it has already achieved industry leading edge.



Builder of Kunpeng Ecosystem



 The company is the first batch of "Huawei Cloud Kunpeng Lingyun Partner Program" Ecological partners

One-stop Kunpeng cloud services

- The Company signed the first Huawei Kunpeng Cloud Migration
 Framework Agreement.
- Huawei Kunpeng Expert Migration
 Service covers more than 30 industry
 scenarios.

Joint solutions

 The Company and Huawei jointly released the Rail Transit Ticketing Cloud based on the Kunpeng to achieve Kunpeng compatibility test certification for multiple solutions.



Joint laboratories

 The Company cooperated with Huawei in Chongqing Kunpeng Computing Industry Ecological Operation Center, built Kunpeng laboratory, application system Kunpeng conversion platform, etc.

Operations and Training

 The Company developed the Kunpeng curriculum with with wellknown universities to build the Kunpeng education ecosystem.

Comprehensive New Technology Capability

B



AI

Core Tech: BIO/Image/Vioce recognition, Neural network learning,

Knowledge map

Application: Anti-fraud, intelligent risk control, intelligent voice robot, intelligent marketing, participating in the "Knowledge Map

White Paper", JF knowledge map

Strategic Cooperation: Huawei, BATJ, Turing AI Institute

Blockchain

Application: Data consensus, transaction traceability, asset

securitization, bill circulation, supply chain finance Strategic

Cooperation: CCB

Cloud

Core Tech: Cloud backup, DevOps, EI Apps, customized platform development, cloud maintenance Application: JF cloud disk, CloudEasy, BES Cloud

Apps development

Strategic Cooperation: Best MSP partner of Huawei

cloud

Intelligent Manufacturing

Core Tech: Digital twins, stimulation

Application: Cloud MES, Honeycomb

Strategic Cooperation: Bosch, Forcam,

ESI、Haier、JF-Turing AI Institute

5G

Application: Cooperate with telecom clients in 5G chip development, 5G base station testing, network planning, smartphone operating system development and testing, etc. **Strategic Cooperation**: Telecom equipment supplier & operator

Big Data

Application: Big data platform, data governance, enterprise risk management, enterprise digital due diligence based on enterprise big data

Strategic Cooperation: Huawei, BATJ,

Guizhou government

G

27

Case1: Beijing Daxing International Airport Intelligent Data Center



创造分享 共同成长



中软国际 机场大脑



生产运行

安全管理

旅客服务

机场能源

商业分析

经营管理

监控类

预警类

趋势与预测

挖掘与决策

查询类

资源使用实况 即时气象实况


重点区域实况 动态报表查询

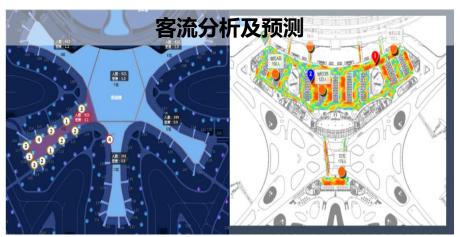
实时运行监控

员工安全监控

延误预警 运行进程预警 服务资源预警 可疑人员预警

能源消耗预警








Case2: Smart retail





进店

人脸会员系统

通过人脸识别技术,自动 捕捉进店人脸,生成唯一 编码,形成消费者档案

逛店

客流统计/轨迹

通过摄像头+人脸识别, 结合消费者的特征信息 历史消费信息驱动广告控 制系统进行精准广告推送

体验

智能货架

通过二维码,将品吸机、 咖啡机等提升购物体验的 设备融入到购物环境中

选购

智能导购

通过电子价签和导购屏, 实现手机端快速下单、支 付

人脸支付

提供现金、电子结算、 维码扫码、刷脸支付等多 样化的支付手段

消费者数据统计



Investment Highlights



Leading IT service provider in China with high growth speed and low PE

✓ Software and IT industry maintained high growths with good prospective

✓ Comprehensive IT service capability, in-depth industry experience and broad blue chip customer base

✓ Strategic cooperation partnership with Huawei, Microsoft, HSBC, Alibaba, Tencent etc.

✓ Actively implementing digital transformation in new businesses like cloud, big data and Jointforce

Becoming world leading IT service company with tremendous potential and innovation capability

